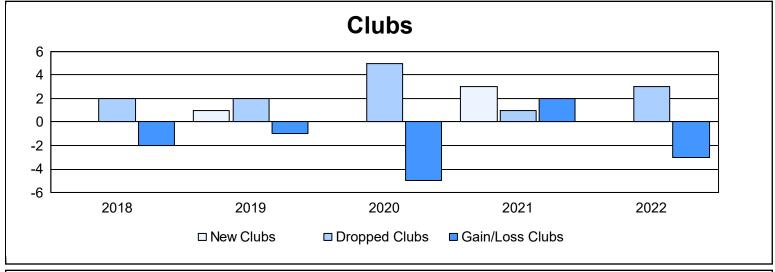
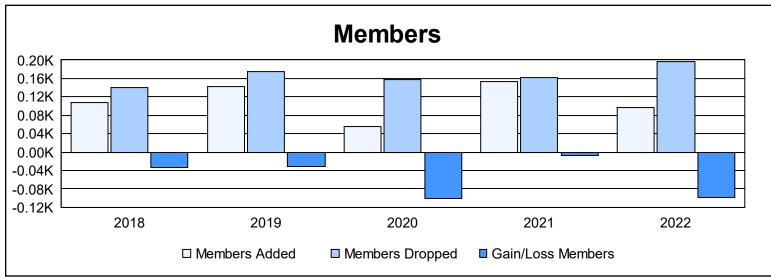
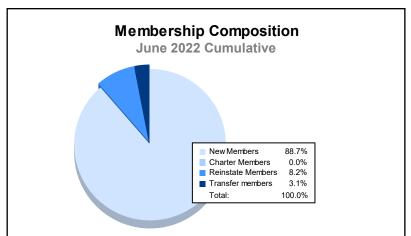
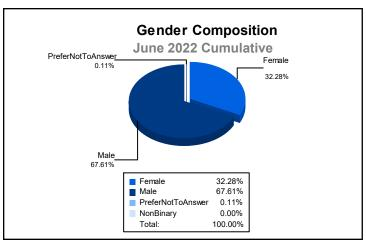
District 18 O As of June 2022 Cumulative

Year	New Clubs	Dropped Clubs	Gain/ Loss Clubs	New Members	Charter Members	Reinstate Members	Transfer Members	Total Member Added	Total Members Dropped	Gain/ Loss Members
2017-2018	0	2	-2	101	0	4	2	107	140	-33
2018-2019	1	2	-1	109	25	3	5	142	174	-32
2019-2020	0	5	-5	48	0	6	2	56	157	-101
2020-2021	3	1	2	56	73	23	2	154	161	-7
2021-2022	0	3	-3	86	0	8	3	97	196	-99
Average	1	3	-2	80	20	9	3	111	166	-54









MBR0065 Page 2 of 2 9/12/2022 2:35:42PM